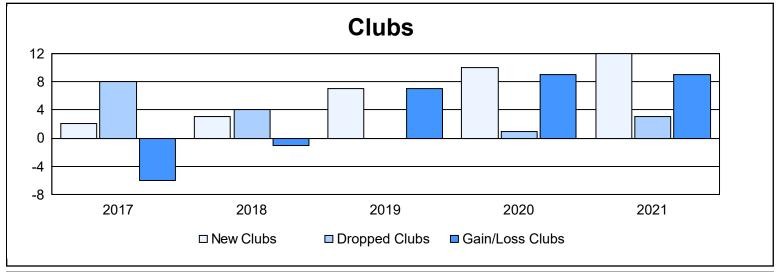
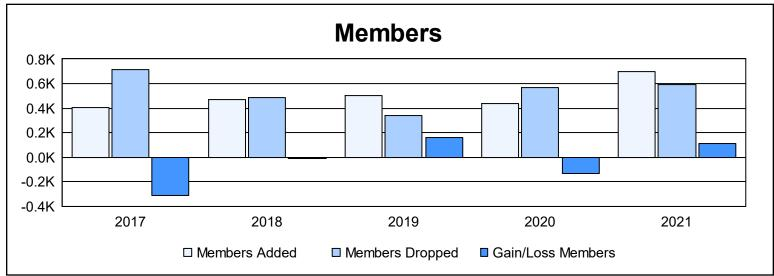
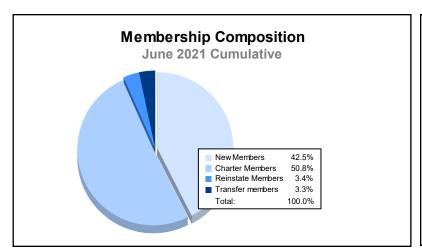
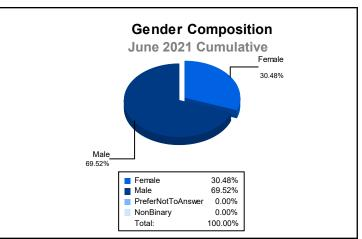
District 322 B2 As of June 2021 Cumulative

Year	New Clubs	Dropped Clubs	Gain/ Loss Clubs	New Members	Charter Members	Reinstate Members	Transfer Members	Total Member Added	Total Members Dropped	Gain/ Loss Members
2016-2017	2	8	-6	303	52	13	35	403	717	-314
2017-2018	3	4	-1	396	62	11	4	473	484	-11
2018-2019	7	0	7	318	164	7	14	503	343	160
2019-2020	10	1	9	187	232	17	2	438	567	-129
2020-2021	12	3	9	298	356	24	23	701	589	112
Average	7	3	4	300	173	14	16	504	540	-36









MBR0065 Page 2 of 2 8/17/2021 9:41:57AM